



6th November, 2018

The National Stock Exchange of India Limited Exchange Plaza, 5th Floor Plot No. C/1, G Block Bandra Kurla Complex Bandra (E)

Mumbai- 400 051

NSE Symbol: HAVELLS

BSE Limited Phiroze Jeejeebhoy Towers Dalal Street **Mumbai- 400 001**

Scrip Code: 517354

Sub: Intimation of Schedule of Analyst Meet

Dear Sir,

In terms of Regulation 30 and other applicable provisions of the SEBI (Listing Obligations and Disclosure Requirements) Regulations, 2015 read with corresponding circulars and notifications issued thereunder, it is hereby informed that the management of the Company, Havells India Limited, shall be participating in the Investor Conferences, scheduled as follows:-

1. Name of the Organizer: Kotak Securities Limited

Place: Mumbai

Date: 12th November, 2018

3. Name of the Organizer: UBS Securities India Pvt Ltd

Place: Mumbai

Date: 13th November, 2018

3. Name of the Organizer: CLSA

Place: Gurugram

Date: 16th November, 2018

Also enclosed is a copy of the Investor Presentation which would be used in the above conferences.

This is for your information and records.

Thanking you.

Yours faithfully,

for Havells India Limited

(Sanjay Kumar Gupta) Company Secretary

Encl: as above

















HAVELLS INDIA LIMITED

Oct 2018



25 YEARS OF PUBLIC LISTING





25 YEARS OF PUBLIC LISTING

Consistent growth in each business parameter

in INR crores

	FY 1994	FY 2018	CAGR
Revenues	17.1	8,138	29%
EBIDTA	1.6	1,049	31%
PBT	1.3	1,003	32%
PAT	0.9	713	32%
Net Worth	8.5	3,739	29%
Market Cap.	15	40,100*	38%
No. of people (excl. workers)	~350	5,789	12%

^{*} as on 30th Oct-18





KEY MILESTONES

- > Leverage channel by expanding product portfolio
 - ✓ Industrial to a consumer company
- Manufacturing
 - ✓ Large scale manufacturing on China pattern
 - ✓ Quality on European benchmark
 - √ >93% in-house
- National Advertising and uniform discounting
 - ✓ Disproportionate ad spend on 'non-consumer' products
- Mass to 'mass premium'
 - ✓ Steady premiumisation
- > Acquisition of Sylvania and pragmatic exit
 - ✓ Changing industry dynamics and capital allocation
- Lloyd Acquisition
 - ✓ Entry into high potential Large Consumer Durables
 - ✓ Aligned with 'Deeper into Homes'



















MOVING AHEAD



DEEPER INTO HOMES













> HAVELLS REPRESENTS 2 POOLS OF LARGE OPPORTUNITIES

Electricals

SIZE: ~ Rs. 45K crores

CAGR (2018-23): ~12%



Home Appliances

SIZE: ~ Rs. 70K crores CAGR (2018-23): ~15%













FAVOURABLE MACRO LEVERS

Urbanization

To be 40% by 2030 from 31% currently Investment on infrastructure and housing will be key focus area

Electrification

High degree of focus on electrification, presently 78% population electrified, low quality and regular supply are key issues

Organized **Penetration** Low to medium penetration in most of the categories

Large presence of unorganized sector

Young Demography Growing middle class across urban, semi urban.

Brand aspiration, better standard of living and global exposure











HAVELLS ELECTRICAL



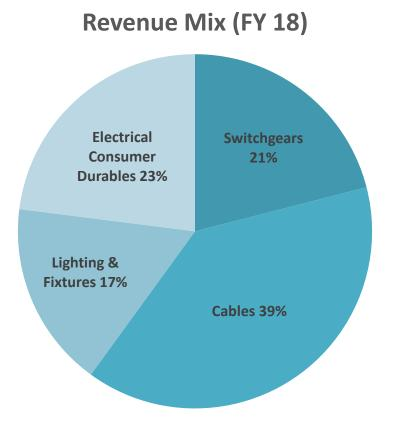




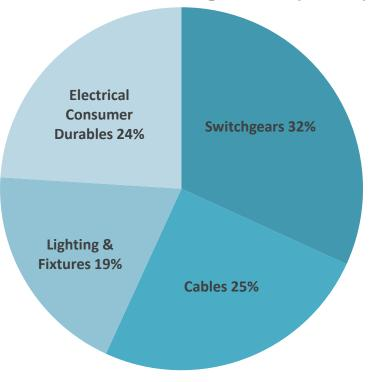




SEGMENTS



Contribution Margin Mix (FY 18)













MARKET SHARE: TOP 3 ACROSS CATEGORIES

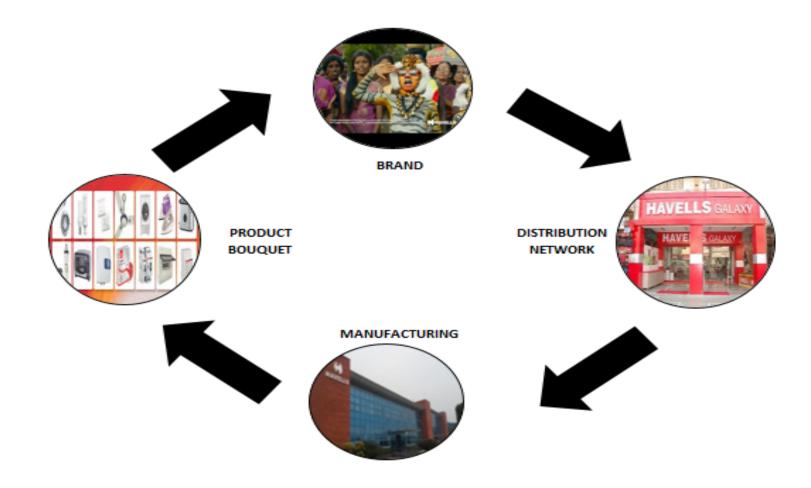
		Product	Indicative Market Size (Rs. in crores)	Indicative Market Share	Indicative Rank	Organized Penetration Level	Peers
	tchgears	MCB Switches*	2,200	27-28%	# 1	High	Legrand, Schneider
	Swit	Switches*	2,200	14-15%	#3	Medium	Panasonic (Anchor), Legrand
	Cable	Domestic	8,000	16%	# 3	Low	Finolex, Polycab
		Industrial	12,000	10%	#3	Medium	Polycab, KEI
	LED Lighting	Lighting & Fixtures	6,500	10-14%	# 2-4	Medium	Philips, Crompton, Bajaj, Wipro
		Fans	6,900	16%	#3	High	Crompton, Orient, Usha
	ECD	Water Heaters	1,400	15%	# 2	Low	Racold, AO Smith
		Other Appliances	5,200	2-3%	-	Low	Bajaj, Philips

^{*} Premium modular plate switches





AN EFFICIENT INTERPLAY



Higher Market Share

Higher Profitability

Free Cash Flow

Superior Return to shareholders













CONSISTENT NEW PRODUCT INTRODUCTIONS

2012: Water Heaters



2013: Domestic Appliances



Dec 2017: Water Purification

2013: Pumps



2016: Air Coolers
















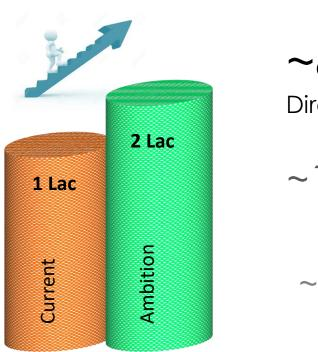
CHANNEL EXPANSION- DEEPER PENETRATION

Proximity to Consumer – Transition towards Rural & Semi-Urban Cities

TOWN PENETRATION – 25K ABOVE POPULATION



RETAILER - COUNT



~8,500

Direct Dealers

~100,000
Retailers

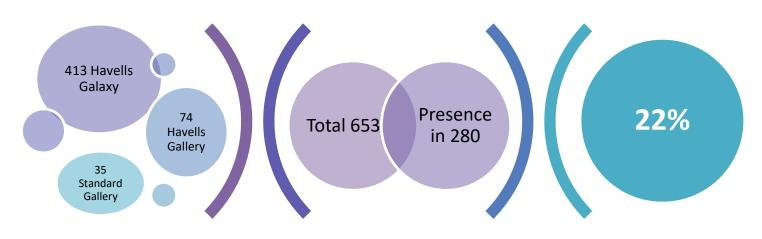
~220,000
Electricians

- > Havells' major penetration is in Metro, Tier I & II Towns
- Rural sector and Tier III & below towns key penetration opportunity





CHANNEL EXPANSION-GALAXIES







Brand Shops - 522

District Presence

Business Contribution

(Ex Cable)





Strategic Brand Advantage



Better **Product Experience**



Higher **Brand** Recall

Largest Brand Shop Channel in Electrical Industry







STANDARD









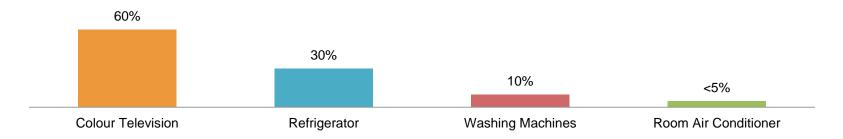






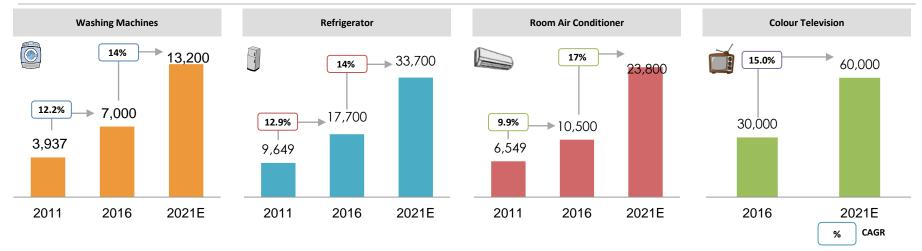
HIGH GROWTH POTENTIAL INDUSTRY

Low Penetration



• Each Product Group Expected To Grow At Double Digit

INR Cr



Source: Industry data













MASS PREMIUM POSITIONING

Air Conditioner Market in India



LED TV Market in India











INDUSTRY UNDERGOING DISRUPTION

- ➤ Fixed Speed → Variable Speed
- ➤ Change in Star Rating from CY2018
- > IOT
- > Upgrading to Green Gas
- > HD/FHD -> SMART -> UHD -> OLED
- > Internet: Better penetration, Better bandwidth
- ➤ Convenience: Streaming options, Anytime (24x7) viewing
- > Replacement market driven by migration from CRT to LED TV & Increasing screen size.

Creating opportunity for well capitalised, committed long range players





LLOYD WELL PLACED IN CONSUMER DURABLES MARKET



FY18 Gross sales of c.INR 2,000 Cr



Gained 3% share in LED TV segment of India in

~ 5 years



600+

Service centers pan India



Gained 13% share in AC segment of India in

~ 7 years



Innovative and aggressive in brand building initiatives, created a strong connect



6 decades

of brand vintage in AC segment



Among top three AC players in the country



10,000+ Display points pan India



Presence across 450+ cities











STRATEGIC INITIATIVES

> Channel

- √ 65% through distributors, gravitate to industry average of ~50%+
- ✓ Brand Store, MTs, RRs to extend the reach and improve brand imagery
- ✓ Expand in Tier 1 and Metro towns

> Portfolio Expansion

- ✓ Reduce dependence on single product category
- ✓ Strengthen the offering in TV and WM.
- ➤ In-house manufacture and product development; committed an outlay of ~Rs. 350 crores for AC plant at Neemrana
- > Fortifying Lloyd Management team across products, sales and marketing
- ➤ Leverage Havells brand, infrastructure, consumer connect













ASPIRATION

To be an integrated, formidable and well entrenched consumer durable brand

Innovation focussed on local requirements

> Billion \$ revenues with top quartile margins in 4-5 years

Deeper presence across product categories and geographies

Amongst top five players in each category





FINANCIALS











STANDALONE FINANCIALS

Financial highlights in millions of Rupee

	FY17	FY18	FY18	FY18	H1 FY19		
	Havells	Havells	Lloyd	Havells Total	Havells Total		
	(from 8 th May'17)						
Net Revenue	61,353	67,244	14,141	81,385	47,873		
Growth %	14%	10%**		33%	32%^		
EBIDTA %	13.4%	13.9%	8.0%	12.9%	12.1%		
PBT % before exceptions	13.5%	13.5%	7.8%	12.3%	11.7%		
PAT% before exceptions*	9.7%			8.6%	8.1%		
CAPEX (incl. intangibles)	2,386			15,962	1,433		
ROCE %	27%			30%	32%		
Net Worth	32,736			37,392	38,433		
Net Working Capital	5,274			3,131	7,259		
Cash & Bank	19,375			15,262	11,755		

[•] Low working capital due to channel financing made available to dealers i.e. direct funding by bankers with no recourse on the company

^ Ex-Lloyd 25% adjusted growth











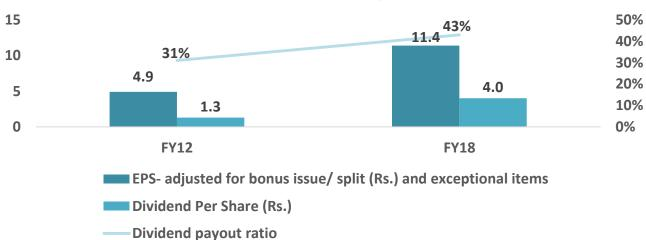
^{*} PAT for FY18 and FY17 was Rs. 7,126 and Rs. 5,390 including exceptional items

^{**} After adjustment of excise, growth is 13%

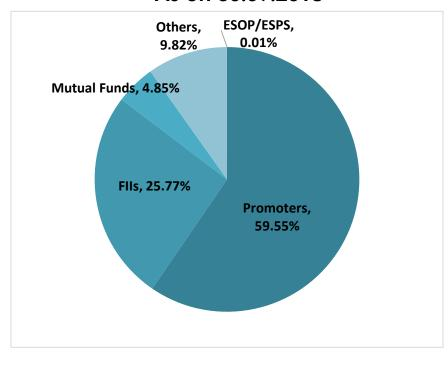
BENCHMARKING WITH THE BEST CORPORATE, FINANCIAL AND SHAREHOLDERS GOVERNANCE

- Promoters- single business focus
- Transparent and detailed communication to shareholders
- Committed to high standards of corporate and shareholder governance, assigned CGR 2+ rating by CARE





Shareholding Pattern As on 30.09.2018













SUMMARY

- India represents large untapped opportunity with lower penetration, higher unorganized sector & growing electrification
- Havells preparing for future with constant products expansion, deepening market reach & brand reinforcement
- > Organic leverage with opportunistic acquisition to drive growth
- Strengthening management bandwidth to lead ambitious growth plan
- > Native business acumen, market connect and ethics remain core values















INDIA: ELECTRIFIED BY HAVELLS

