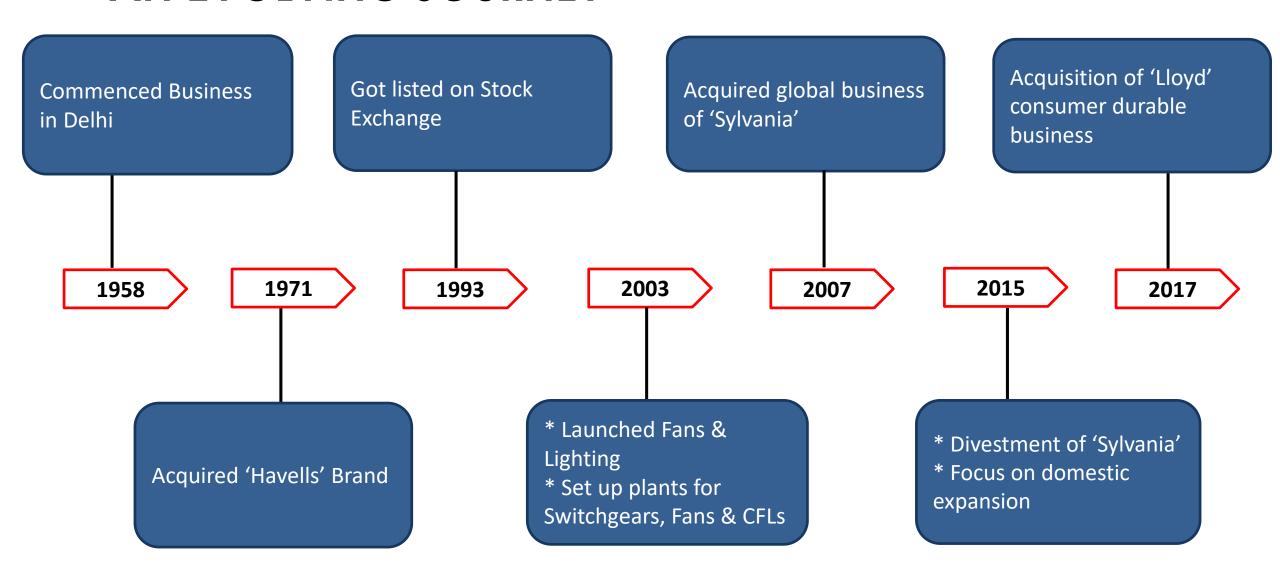




HAVELLS INDIA LIMITED

June 2019

AN EVOLVING JOURNEY





CONSISTENT DELIVERY



Market capitalization



~38% CAGR since listing



KEY MILESTONES

- > Leverage channel by expanding product portfolio
 - ✓ Industrial to a consumer company
- Manufacturing
 - ✓ Large scale manufacturing with high standards of quality assurance
 - ✓ ~90% in-house
- National Advertising and uniform discounting
 - ✓ Disproportionate ad spend on 'non-consumer' products
- Mass to 'mass premium'
 - ✓ Steady premiumisation
- Acquisition of Sylvania and pragmatic exit
 - ✓ Changing industry dynamics and capital allocation
- Lloyd Acquisition
 - ✓ Entry into high potential Large Consumer Durables
 - ✓ Aligned with 'Deeper into Homes'





















MOVING AHEAD



- 20 Product verticals
- Serving ~70%
 electric sockets

DEEPER INTO HOMES



EXPANDING CONSUMER FUNNEL

Electricals

Size: ~ Rs. 45,000 crores CAGR (2018-23): ~12%

Home Appliances


Size: ~ Rs. 70,000 crores CAGR (2018-23): ~15%





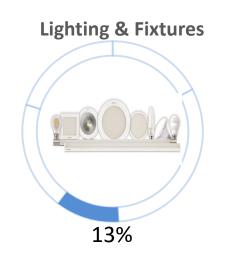
SEGMENTS

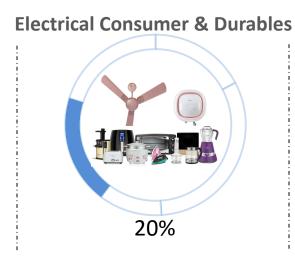
Revenue Mix (FY19)

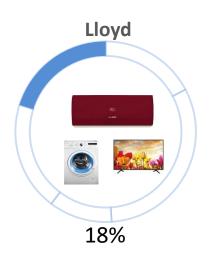




Cables

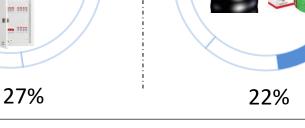


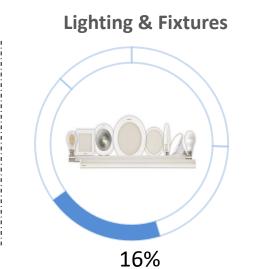


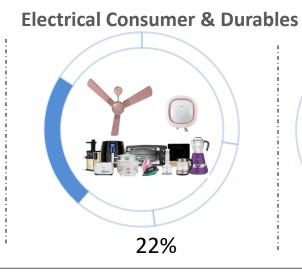


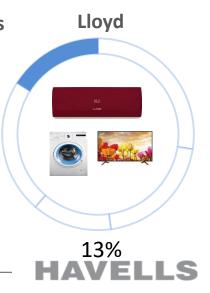
Contribution Margin Mix (FY19)











FAVOURABLE MACRO LEVERS



Urbanization

To be 40% by 2030 from 34% currently

Investment on infrastructure and housing will be key focus area



Electrification

High degree of focus on electrification, electrification now reaching semi urban and rural



Aspirational shift for brands

Consumer preference accelerating for branded products

Regulatory measures viz GST narrowing gap with unorganised sector



Young Demography

Growing middle class across urban, semi urban.

Nuclearization of families, better standard of living and global exposure



HAVELLS ELECTRICAL

MARKET SHARE: TOP 3 ACROSS CATEGORIES

		Product	Indicative Market Size (Rs. in crores)	Indicative Market Share	Indicative Rank	Organized Penetration Level	Peers
	chgears	MCB Switches*	2,200	27-28%	# 1	High	Legrand, Schneider
	Swite	Switches*	2,200	16%	#3	Medium	Panasonic (Anchor), Legrand
	Cable	Domestic	8,000	16%	#3	Low	Finolex, Polycab
	<u>p</u> 0	Industrial	12,000	10%	#3	Medium	Polycab, KEI
	LED	Lighting & Fixtures	6,500	12-15%	# 2-4	Medium	Philips, Crompton, Bajaj, Wipro
		Fans	6,900	19%	#3	High	Crompton, Orient, Usha
	ECD	Water Heaters	1,400	19%	# 2	Low	Racold, AO Smith
		Other Appliances	5,000	5-6%	-	Low	Bajaj, Philips
* Premium modular plate switches							HAVELLS

CONSISTENT NEW PRODUCT INTRODUCTIONS

2012: Water Heaters







2016: Air Coolers























CHANNEL EXPANSION- DEEPER PENETRATION

Proximity to Consumer – Transition towards Rural & Semi-Urban Cities

TOWN PENETRATION – 25K ABOVE POPULATION

RETAILER - COUNT





Direct Dealers

~130,000 Retailers

~250,000 Electricians

- > Havells' major penetration is in Metro, Tier I & II Towns
- Rural sector and Tier III & below towns key penetration opportunity











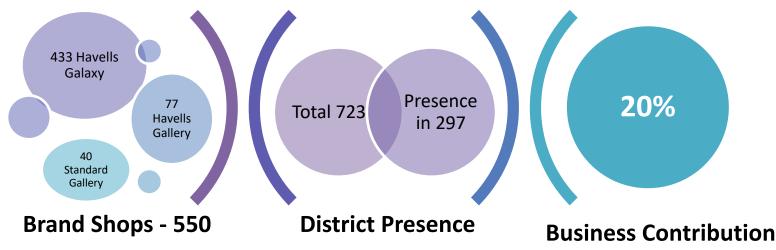


CHANNEL EXPANSION

- ➤ Grow inclusively:
 - ✓ MBOs
 - ✓ Brand stores
 - ✓ Organized retail chains
 - ✓ Canteen Stores
 - ✓ Projects & Enterprise Business
 - ✓ E-commerce



Largest Brand Shop channel in electrical industry







(Ex Cable)

RESEARCH AND DEVELOPMENT

IOT Smart Homes

Trend Setter



Develop solutions



(2015 onwards)



First Mover

Self development from ground zero (2000-2015)

Fast Follower

JVs and alliances (Upto 1990s)

- > Fast catcher to thought leadership
- > R&D spend to increase from 1% to 3% of net revenue
- > Intelligent hardware, embedded software
- > Products to solution

Maturity

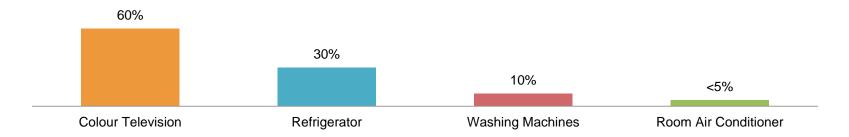


Time



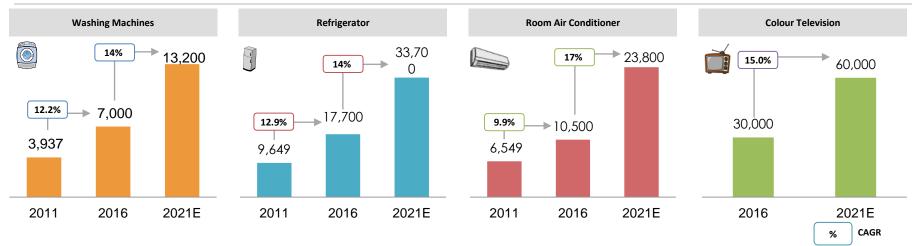
HIGH GROWTH POTENTIAL INDUSTRY

Low Penetration



Each Product Group Expected To Grow At Double Digit

INR Cr



Source: Industry data













MASS PREMIUM POSITIONING

Air Conditioner Market in India **LED TV Market in India Key Players Other Players** Other Players **Key Players OGENERAL** SONY SAMSUNG Johnson // **Controls** MITSUBISHI ELECTRIC **Premium Premium** HITACHI It's Hard To Stop A Trane. SAMSUNG Whirlpool **Panasonic** Carrier **TOSHIBA** SHARP VOLTAS Haier **Mass-Premium Mass-Premium** SHARP nspired livina **Panasonic** VIDEOCON Haier INTEX SANSUI **MITASHI** VIDEOCON Cronax **Economy** ONIDA INTEC **Economy** <u>a</u> Kelvinator © Electrolux INTEX VESTAR

HAVELLS

LLOYD WELL PLACED IN CONSUMER DURABLES MARKET



FY19 Gross sales of c.INR 2,000 Cr



Gained 3% share in LED TV segment of India in

~ 5 years



600+

Service centers pan India



Gained 13% share in AC segment of India in

~ 7 years



Innovative and aggressive in brand building initiatives, created a strong connect



6 decades

of brand vintage in AC segment



Among top three AC players in the country



10,000+ Display points pan India



Presence across 450+ cities







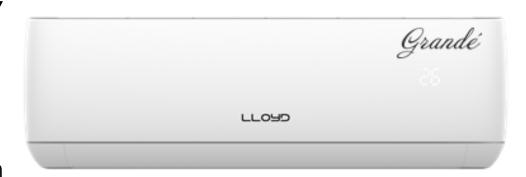






LLOYD-AN EVOLVING JOURNEY

- > An exciting 2 years journey
- Favourable demand demographics to drive long term industry growth
- Investing behind brand, manufacturing, people and distribution to extend Lloyd positioning
- Leveraging Havells connect and trust
- Industry headwinds and disruptions in last year. Doesn't diminish medium term outlook







Lloyd AC Plant







FINANCIALS











STANDALONE FINANCIALS

Financial highlights			in millions of Rupee
	FY17	FY18	FY19
Net Revenue	61,353	81,385	100,576
Growth %	14%	33%**	24%**
EBIDTA %	13.4%	12.9%	11.9%
PBT % before exceptions	13.5%	12.3%	11.5%
PAT% before exceptions*	9.7%	8.6%	7.9%
CAPEX (incl. intangibles)	2,386	15,962	4,611
ROCE %	27%	30%	30%
Net Worth	32,736	37,392	42,425
Net Working Capital	5,274	3,131	7,625
Cash & Bank	19,375	15,262	12,848

^{*}PAT for FY18 and FY17 was 8.8% in both years including exceptional items



^{**} Ex-Lloyd excise adjusted growth in FY18 and FY19 was 13% and 23% respectively

GROWTH WITH RESPONSIBILTY

Havells Mid-Day Meals Program



Serving 60,000+ students daily

Sanitation



Built over 4,000 biotoilets in 400+ schools

DOW JONES SUSTAINABILITY INDEX-2018

Overall Ranking					
Rank Company					
1	Signify NV				
2	Schneider Electric SE				
3	Legrand SA				
4	Prysmian SpA				
5	OSRAM Licht AG				
6	Fuji Electric Co Ltd.				
7	Havells India Limited				

Ranked 7th globally in the **Electrical Components & Equipment Industry**

SUSTAINABILITY



10 of 13 manufacturing plants Generated 6% of clean energy are zero water discharge



from roof top plants



Energy intensity reduced by 41% from FY16 to FY19



94% of waste recycled / reused

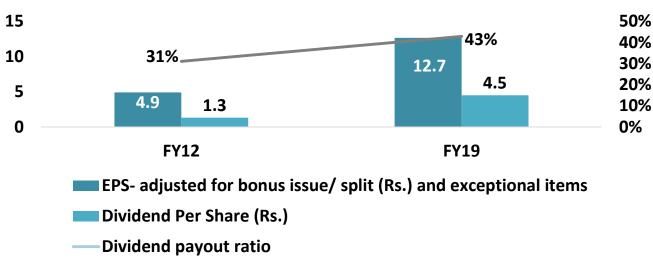


GHG emission intensity reduced by **40% from FY16 to**

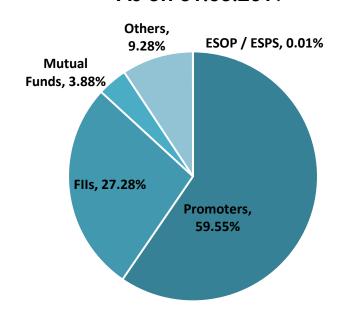
BENCHMARKING WITH THE BEST CORPORATE, FINANCIAL AND Shareholding

- Promoters- single business focus
- Transparent and detailed communication to shareholders
- Committed to high standards of corporate and shareholder governance

EPS, DPS* & Dividend Payout Ratio*



Shareholding Pattern As on 31.03.2019



- Corporate Governance
 CGR 2+ rating by CARE
- Maintaining dividend pay-out of ~43%, stated policy of 30% to 50%

^{*} The Board of Directors, in its Meeting of 29th May 2019, recommended a final dividend of Rs. 4.50 per equity share for shareholders' approval at the ensuing AGM of the Company



SUMMARY

- India represents large untapped opportunity with lower penetration, higher unorganized sector & growing electrification
- Havells preparing for future with constant products expansion, deepening market reach
 & brand reinforcement
- > Organic leverage with opportunistic acquisition to drive growth
- Strengthening management bandwidth to lead ambitious growth plan
- > Native business acumen, market connect and ethics remain core values















INDIA: ELECTRIFIED BY HAVELLS