



# **HAVELLS INDIA LIMITED**

November 2022

## HAVELLS TRANSCENDS 2 DEEP POOLS OF HIGH GROWTH

#### **Electricals**

CURRENT SIZE: ~ Rs 75K cr IN FIVE YEARS: ~ Rs 120K cr



#### **Electronics**

CURRENT SIZE: ~ Rs 100 K cr IN FIVE YEARS: ~ Rs 175K cr



# A WELL STACKED FMEG



#### **Well entrenched Brand**

- Mass Premium
- National Presence
- 5 Brands addressing markets and channels

#### **Self Reliant**

- >90% in-house manufacturing
- High level of automation & integration





### **Widely Distributed**

- Omni Channel
- ~14,000 direct dealers
- ~210,000 retailers

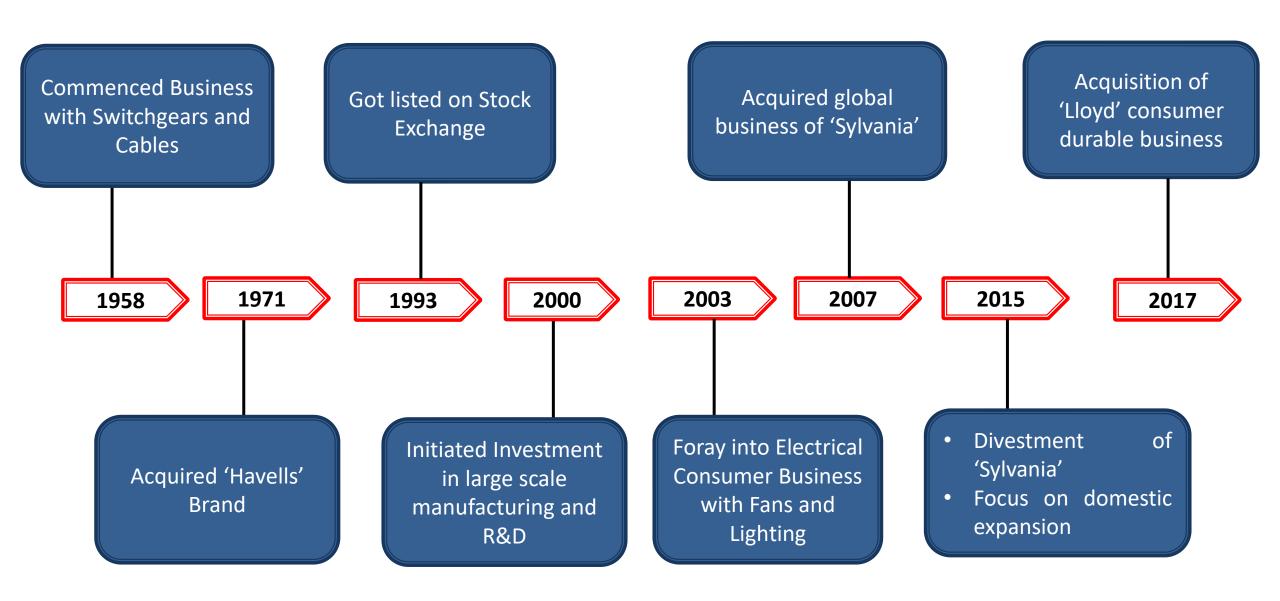
#### **Widest Product Portfolio**

- 21 product verticals
- ~USD 15 bn addressable market






# AN EVOLVING JOURNEY





### **KEY MILESTONES**

- Commodity to Branded
- > Single to Multi product
- > Large scale manufacturing to drive efficiency and quality
- Mass to 'mass premium'
- Pan India Brand and uniform pricing
- Acquisition of Sylvania and pragmatic exit
- Lloyd Acquisition
  - Entry into high potential Consumer Durables
  - Aligned with 'Deeper into Homes'



















# **DEEPER INTO HOMES**





# A 10 YEAR RETROSPECT

in INR crores

	FY 2012	FY 2022	CAGR
Revenues	3,616	13,889	14%
EBIDTA	459	1,758	14%
PAT	305	1,195	15%
Net Worth	1,608	5,989	14%
Market Cap	7,135	72,272	26%
Product Lines	13	21	
Number of Towns	1,054	1,853	
Head count	3,090	5,970	








# **MOVING AHEAD**

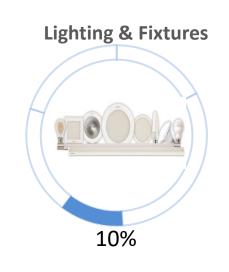
## WELL BALANCED PORTFOLIO

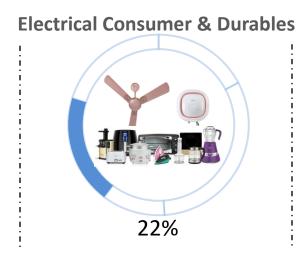
#### Revenue Mix (FY22)

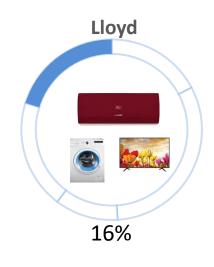




**Cables** 



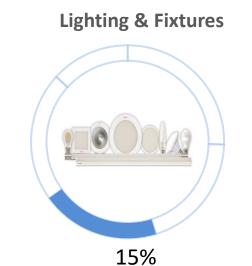


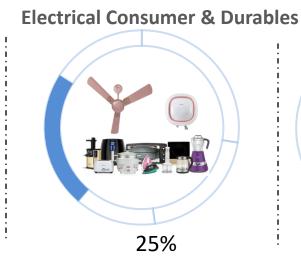


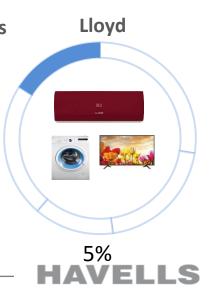
#### Contribution Margin Mix (FY22)











# MARKET SHARE: TOP 3 ACROSS CATEGORIES

		Product	Indicative Market Size (Rs. in crores)	Indicative Market Share	Indicative Rank	Organized Penetration Level	Peers
	tchgears	MCB Switches*	3,000	~18-20%	Тор 3	High	Legrand, Schneider
	Swi	Switches*	4,500	~12-13%	Тор 3	Medium	Panasonic (Anchor), Legrand
	Cable	Flexible	17,000	~16%	Тор 3	Low	Finolex, Polycab
		Power (LT & MV)	17,000	~10-11%	Тор 3	Medium	Polycab, KEI
	LED Lighting	Lighting & Fixtures	14,000	~10-12%	Тор 3	Medium	Philips, Wipro, Crompton
		Fans	8,500	~20%	Тор 3	High	Crompton, Usha, Orient
	60	Water Heaters	2,500	~20%	Тор 3	Medium	Racold, AO Smith, Bajaj
		Other Appliances	7,000	~10%	Тор 3	Medium	Philips, Bajaj
_	* M	odular plate switches					- HAVELLS

## **GROWTH LEVERS**

# Electrification- semi urban & rural penetration



#### Aspirational shift for brands



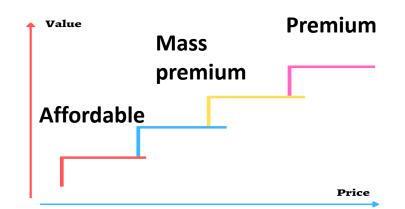
#### Formalization & Digitisaton



# Nuclearization of families



# Product Expansion & Laddering



# Rise in disposable income & comfort led demand



# DRIVING BRAND AFFINITY

#### National Advertising





### > Regional Associations







### Digital campaigns



### > Brand Shops



# DISTRIBUTION: BROADENING ROUTE TO MARKET

**Traditional** 



**Modern Trade** 



E-Commerce



**Exclusive Stores** 



**Projects** 



Govt. Canteen Stores



**Exports** 



Rural





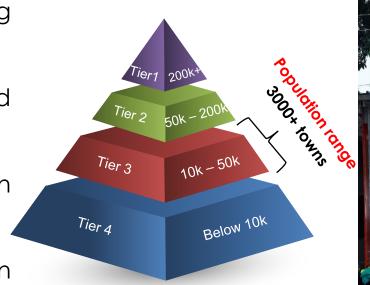
### DISTRIBUTION: RURAL- UNTAPPED OPPORTUNITY

Improved electricity penetration creating demand

Informed rural customer shifting to trusted brands

➤ Direct presence in 3,000 towns with population range of 10K-50K

Havells is the most penetrated FMEG brand in Rural markets





#### Present portfolio for rural markets



Lighting



**Switches** 



**Switch** gear



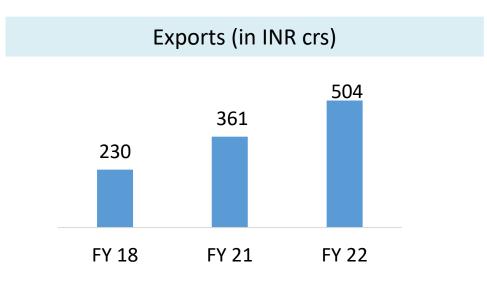
Wires



**Fans** 



### **DISTRIBUTION: EXPORTS**



#### Strengths & Opportunity

- Brand, Manufacturing & technical capabilities
- Wide product portfolio
- China +1 (Creating global opportunities)
- Hitherto Nebulous now in focus
- Broad basing markets, including developed countries

#### **Outdoor & In-Shop Branding**





#### **Brand Shops**





Uganda

Qatar

Sierra Leone & Ghana



# FAST FOLLOWER TO THOUGHT LEADERSHIP: R&D

**Trend Setter Maturity** Develop solutions (2015 onwards) **First Mover** Self development from ground zero (2000-2015)**Fast Follower** JVs and alliances **Time** (upto 1990s)



**IOT Smart Homes** 

## DIGITIZATION: DRIVING BUSINESS EFFICIENCY

Distribution
Management
System (DMS)






Digital Knowledge Centre



mKonnect: Dealer App





Electrician Loyalty Program Sales Force Automation





### LLOYD

- Revenue of ~ INR 2200 crores (~\$ 300 mn)
- Among top three AC players in the country
- Recently launched Washing Machine and Refrigerator
- > A full stack consumer appliances play
- Leveraging Havells strength

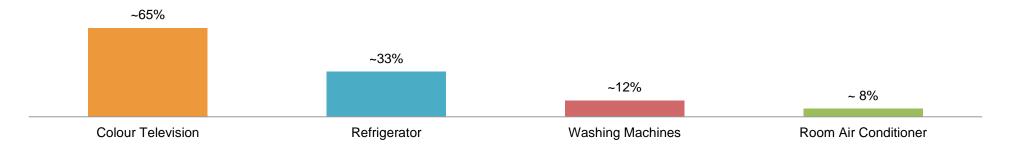






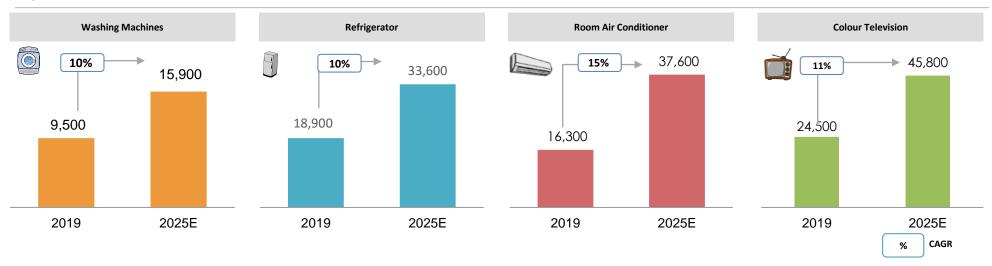
## HIGH GROWTH POTENTIAL INDUSTRY

#### Low Penetration



#### • Each Product Group Expected To Grow At Double Digit

INR Cr



Source: CEAMA and Frost and Sullivan



### **GROWTH PILLARS IN PLACE**

#### **Local Manufacturing**

- Sourcing Indigenized
- In-house manufacturing of AC



#### **Comprehensive CD Portfolio**

Introduction of REF now completes the basket







#### **Channel Expansion**

- Display at all the large retail chains
- Enhance numeric reach across India





#### **Brand Salience**

- Celebrity engagement
- High decibel promotion
- Mass to mass premium





# FINANCIAL HIGHLIGHTS

in millions of Rupee

	FY18	FY19	FY20	FY21	FY22	H1FY23
Net Revenue	81,385	100,677	94,292	104,279	138,885	78,991
Growth %	33%**	24%**	(6%)	11%	33%	36%
EBIDTA %	12.9%	11.8%	11.9%	15.0%	12.7%	8.2%
PBT % before exceptions	12.3%	11.4%	9.6%	13.7%	11.5%	7.3%
PAT% before exceptions*	8.6%	7.8%	7.8%	10.0%	8.6%	5.4%
CAPEX (incl. intangibles)	15,888	4,996	3,592	2,189	2,545	1,666
ROCE %	30%	30%	24%	29%	30%	26%
Net Worth	37,392	41,922	43,048	51,645	59,886	61,610
Net Working Capital	3,131	7,655	6,987	15,834	13,535	16,883
Cash & Bank	15,262	12,877	11,069	19,310	29,821	20,690

<sup>\*</sup> PAT for FY18 was 8.8% in both years including exceptional items



<sup>\*\*</sup> Ex-Lloyd excise adjusted growth in FY18 and FY19 was 13% and 22% respectively Above financials based on standalone numbers

# **GROWTH WITH RESPONSIBILITY**

#### **Mid-day Meal Programs**



60000 hot meals served everyday to students across 693 schools.

#### **Green Cover Programs**



15 lakh saplings planted till date

#### **Sanitation Programs**



4600 bio-toilets Installed till date

#### **Heritage Programs**



First of its kind restoration project that is funded through CSR

Ranked 7<sup>th</sup> by DJSI in the global electrical equipment sector



### **SUMMARY**

- > Havells taps into a vast, high priority electrical products in home construction, improvement and convenience segment
- With improvement in per capital income, there will be a greater discretionary spend towards premiumization, brand affinity and comfort
- > Distribution penetration, its universality, product digitsation and business efficiency through technology will be key focus
- > Native business acumen, market connect and ethics remain core values



# **THANK YOU**